


## **Installing GIK Acoustics Cloud Mounting Brackets**



Cloud Mounting Brackets hardware




Remove protective coating from both brackets



Using wood screws, attach each bracket to frame straddling the center support



Measure & mark toggle bolt placement on ceiling 23.5" apart



After installing toggle bolts into ceiling, slide the bracket onto the bolt and tighten.